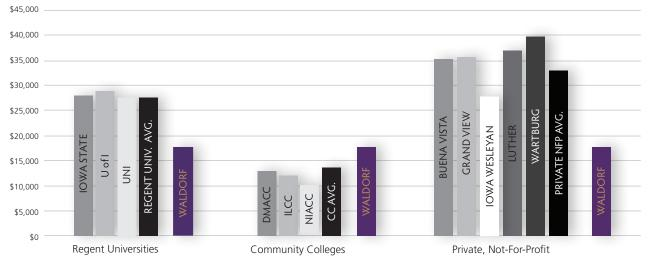
WALDORF UNIVERSITY BY THE NUMBERS RESIDENTIAL COMPARISONS

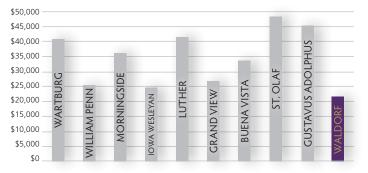
Graduating Student Debt Loads

For the graduating class of 2017. Source: Iowa Student Aid Commission



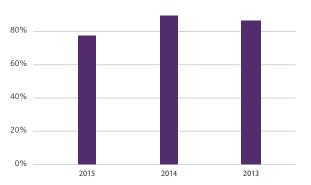
Tuition & Fees at Area Colleges 2018-19

Sources: Iowa Student Aid Commission and Minnesota Office of Higher Education



Waldorf Graduates Working in Iowa

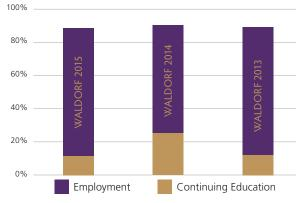
(Percentage of BA/BS graduates employed and working in Iowa with jobs in their chosen field)



Note: 2014 is reported within 7 months of graduation. 2015 and 2013 are reported within 6 months of graduation.

Graduation Career Outcomes

(Percentage of BA/BS graduates with jobs in their chosen field or continuing education)



Employment could include military and national service

Room & Board Fees at Area Colleges 2018-19

(Sources: Iowa Student Aid Commission and Minnesota Office of Higher Education)

